

F00VX40060

F00VX40060 Injector Nozzle Technical File G1X9F00VX40060

G1Z17F00VX40060







F00VX40060 Injector Nozzle Technical File

Content

| | (f) | 9 24 | 9 | 5 50 | 7 | JIICCII | | O La | 5 4 | 5 54 | 5 | 9 |
|--------------------------------------|---|--|---------------|---------------------------|--|---------------------|--------------------------|--------------|----------------|--|---------------------------------------|-----------------------|
| 1, F00\ | /X40060 1. F00VX | Injector | Nozzle Ir | ntroductio | on | | | | | | | 3 |
| 1.3 | 1. F00VX | 40060 Ir | niector N | lozzle's B | asic Info | rmation . | 590. | 50. | J\$10. | Jan. | day. | 3 |
| 1 1 | - FOOVY | 40060 In | iector N | معتاها د رو | ammon \ | Mritton P | art Numl | her | | | | . 3 |
| -32 | 3. F00VX | 40060 In | iector N | ozzle's Ai | nnlicatio | n Inform: | ation for | Injectors | -1.5555 | 2.9000 | - 2. BBC | 3 |
| 1 | 4. F00VX | 40060 III | ioctor N | ozzlo'c Cr | ppiicatio | one and I | Dimoncio | ng Daran | notors | | | |
| | | | - | | | | | | | | | |
| | 5. F00VX | | | | | | | | | | | |
| | 6. F00VX | | | | | | | | | | | |
| | 7. F00VX | | | | | | | | | | | |
| 1.8 | 8. F00VX | (40060 H | njector N | lozzle's V | Varranty | Instructi | ons | نورييسلار | ياتوريون سسطار | انوپريسندان | يتهيين سسائا | ī 4 |
| 3 1.9 | 9. F00VX | (40060 li | njector N | lozzle's N | /lanufact | urer | | - 53 | | | | 5 |
| 2. F00\ | /X40060 | Injector | Nozzle's | Technica | I Suppor | t | | | | | | 5 |
| 2.1 | 1. F00VX | 400604i | niector N | lozzle's Ir | nstallatio | n Precau | tions | ded | j | 5 | j | ī 5 |
| 2 | 1. F00VX 2. F00VX | (40060 li | niector N | lozzle Ins | pection | 100 m | 527,000 | 50 P. Stor. | 57500 | 250 | 500 | :35 |
| | 3. F00VX | | | | | | | | | | | |
| 2.5 | 4. F00VX | 710000 II | dioctor N | lozzlo'e tr | octallatio | id ad | d set | d .aa | S est | Š | i | o |
| ~ ¹⁰ 10 ²⁰ 10° | +. F00VX | 740000\ | ijector iv | lozzie S II Lozzla Taa | istaliatio | 11 | | | 2000 | -25 | | 0 |
| | | | | | | | | | | | | |
| | 6. F00VX | | | | | | | | | | | |
| Z1. | 7. F00VX | 4006041 | njector N | lozzie Cai | uses of D | amage | | | الانتهوريييين | | | 8 |
| 2.8 | 8. F00VX | (40060 li | njector N | lozzle Ted | chnical S | Support (| Obtaining | g Method | S | | | 9 |
| 3. F00 | VX40060 1. F00VX 2. F00VX | Injector | Nozzle's | Purchas | e and De | livery | 4 | <u></u> | <u></u> | · · · · · · · · · · · · · · · · · · · | · · · · · · · · · · · · · · · · · · · | 9 |
| 3.1 | 1. F00VX | (40060 h | njector N | lozzle's P | urchase | Paymen | t Method | ds | | : <u></u> | | 9 |
| 3.2 | 2. F00VX | (40060 li | njector N | lozzle's N | ⁄lain Sale | s Market | 24 | 84 | 85 | 84 | - 84m | 9 |
| 3.3 | 3. F00VX | (40060 li | njector N | lozzle's D | eclarati | on Requi | rements | | | | | 9 |
| 3.4 | 3. F00VX 4. F00VX 5. F00VX | (40060 li | njector N | lozzle's S | hipping \ | Ways | | 100 | | | | 9 |
| 3.5 | 5. F00VX | (40060 li | niector N | lozzle's L | ead Time | | State. | 89, | 87711 | 822 | 200m | 9 |
| 3.0 | 6. F00VX | (40060 li | niector N | lozzle's L | ogistics | Time for | Destinat | tion Out | of China' | s Areas . | | 9 |
| | 7. F00VX | 40060 li | niector N | lozzle's P | acking | | - 100 PA | . 400 | 1000 | | A 1000 A | 1.0 |
| 4 E001 | /X40060 | Injector | Nozzla's | Storage | griniau Standard | 4000 | 300 | 31,00 | 377 | 3277 | 8000 | 11 |
| F. Comr | nany Infor | mation | | Jiorage . | Jianuaru | | | | | | | . 12 |
| 5.COIIIL | oany Infor 1. Compa | my Intro | duation | · | ************************************** | . 100 ²⁰ | n. 100 ²⁴³ | | A | A | - 100 (M) | 1.2 1.0 |
| ₹₩ | r. Compa | iny intro | aucuon. | | | | | | | | | 12 |
| | 2. Sales-m | | | | | | | | | | | |
| 6. Cop | yright Sta | tement | \$ | d | 5 | j | | ji | A | A | 6 | 13 |
| \$10000 | 25000 | 200 | 20,000 | \$35° | STERRE | St. Barre | 49,000 | 25,000 | 24000 | 44,000 | 52,000 | 98 |
| | | | | | | | | | | | | |
| st ^{umer} | i si ^{lonini} | SHAMINT | SPEEDEN | SHOUTH T | STREET, | SPANSE! | i Shinki | r Spiner | T SHADONT | 1 5/1 ³ /1 ³ /1 ³ /1 | T Skutteri | ٧ |
| -84,000 | -34,000 | 200 | \$1000 | \$1 ⁹⁵⁰ | 27,000 | 2/8/20 | -24 | 25,000 | 2400 | ST. | \$1 ⁰ | \$1 ⁰ |
| | | | | | | | | | | | | |
| SINDS | T SHAME | SHADAY. | Shirthly. | SPECIFIE | SHAMA | SIDDE! | SINDER! | i Shipper | T SHUMBT | SPRINT | T SPECTORY | 9 |
| -24/2000 | 24/200 | Sala Sala | Shiper . | 81 300 C | Shan | 21/17/20 | 24000 | 24/200 | 28,000 | 88,000 | 88 300 C | |
| | | | | | | | | | | | | $-2\delta^{2}$ |
| | | | | | | | | | | | | 30/8/ |
| - 400 | | 1 | 55 | 5 .45 | 3 | 3 | 3 | d | 5 | 3 | o es | 50 ⁸⁴ 1 |
| SHIPPER ! | T SPECIAL | 1 00 00 00 00 00 00 00 00 00 00 00 00 00 | STATES STATES | T | T. STATES | 1 -516/081 | 1. | T STATES | T | 7 -071-5717-7 | T - 1/2.505T | 3) ⁽⁸⁾ |
| SINISIS ^T | SPAJOST | SHITTENS A | Shipting L | 21/2/2007.2 | | T STATES | i Sh ^{ijasi} | TI STATES | SA SAN | 5 5/1 ³ /1 ³ /1 ⁵ /1 | S/\$2555 | 50 ⁽⁵⁾ |
| Strike. | SPAJOST | SHITTENS A | Shipting L | 21/2/2007.2 | | T STATES | i Sh ^{ijasi} | TI STATES | SA SAN | 5 5/1 ³ /1 ³ /1 ⁵ /1 | S/\$2555 | 50 ⁽⁵⁾ |
| ander. | SPAJOST | SHITTENS A | Shipting L | 21/2/2007.2 | | T STATES | i Sh ^{ijasi} | TI STATES | SA SAN | 5 5/1 ³ /1 ³ /1 ⁵ /1 | S/\$2555 | 50 ⁽⁵⁾ |
| shippe shippe | | SHAMMA. | | 21/2/2007.2 | | T STATES | i Sh ^{ijasi} | TI STATES | SA SAN | SHADN'S | | 518 518 518 |
| SASSE SASSE | AND | | | SHEETHER STATES | SHEARK! | A SHOWER | SPANISH SPANISH | SPANNER | SUPPLIES. | SPARTS I | | 518 518 518 |

Mob/Whatsapp: +86 13410541523 Tel: +8675523215133 Email: ruby@shumatt.com



F00VX40060 Injector Nozzle Technical File

1. F00VX40060 Injector Nozzle Introduction

1.1. F00VX40060 Injector Nozzle's Basic Information

| Title AND SALES | China Made New Common Rail Injector Nozzle F00VX40060 | Brand |
|-----------------|--|--------|
| SKU1 | G1X9F00VX40060 | XINGMA |
| SKU2 | G1Z17F00VX40060 | LIWEI |

1.2. F00VX40060 Injector Nozzle's Common Written Part Number

| Injector Nozzle Order Number | Injector Nozzle Engraved Number |
|------------------------------|---------------------------------|
| / | F00VX40060 |

1.3. F00VX40060 Injector Nozzle's Application Information for Injectors

(1) F00VX40060 Injector Nozzle Part Number Common Writing

F00VX40060,F 00V X40 060,F00V X40 060,F00VX40 060,F00VX40060,F 00V X40060,F 00VX40060,F 00VX40 060,F00V X40060

1.4. F00VX40060 Injector Nozzle's Specifications and Dimensions Parameters

Injector_Nozzle Size: 6 cm*1.5cm *1.5 cm

Injector Nozzle Barrel Dimensions: 7 cm *2 cm *2 cm

Single Injector Nozzle Weight: 0.03kg

Injector Nozzle 10 PCS Per Box: 10 cm *8 cm *4cm Injector Nozzle Weight 10 PCS Per Box: 0.3kg

Injector Nozzle Quality: China Made New Injector Nozzle

Injector Nozzle MOQ: 10 PCS

1.5. F00VX40060 Injector Nozzle Quality Control

(1) Injector Nozzle Testing

All parts of the injector nozzle are subjected to precision testing, high temperature testing, low temperature testing, withstand pressure testing, leakage testing, durability testing, and various working conditions testing.

(2) Injector Nozzle Inspection

The factory inspection of the injector nozzle is undergone full inspection, random inspection, and batch inspection three inspections. Different brands of test benches are used to test the same injector nozzle for a total of no less than three times for factory inspection, and the fuel injector installation testing environment are progressed in dust-free workshop.

(3) Injector Nozzle Installation

When matching the valve cap and valve steam, Shumatt strictly complies with the standard of valve cap and valve stem clearance technical indicators to ensure that each valve assembly meets the factory standards and use standards.

1.6. F00VX40060 Injector Nozzle's Customized Service

(1) Injector Nozzle's Customized Service: Meet the customized needs of OEM manufacturers for shell lettering (logo, nozzle part number, date and series number), nozzle without lettering, nozzle tube, nozzle box customized etc.

THE THE THE THE THE THE THE THE

Mob/Whatsapp: +86 13410541523 Tel: +8675523215133

Email: ruby@shumatt.com Website: www.shumatt.com



| 8 | Ø DLLA:11 | T SHEETS | NÎ | | 35,1000 | (1 (2 (3 (4) | | 97g; 97g; |
|---------|--|----------------|---------------|--------------------------------|------------------|-----------------------|------------------------------|--------------|
| | r Nozzle Shell Lett ontent Customized | | | ozzle Without le Customized | ttering | - KINGS | ctor Nozzle Tu Customized | be s |
| STANDE | 共轨喷油嘴 Common Rail Injector Nozzle | and L. all Tag | elleriniet. | SHELLER LE | Shipp Au | SW MALL | SHARWER SHAR | SIR! |
| SHANN M | ANTE SURT | Maria A | SUSPERIOR CO. | SHOWING SHOW | signities | SHEDDELL Li | SHOWIT SHOW | SHE. |
| Injecto | r Nozzle Packagin Customized | g Box | | To Antita | er ^{ri} | CI CONTRACT | | erici |

(2) Injector Nozzle's Customized Service Quantity Requirements:

The purchased of Customized injector nozzle's shell lettering or without lettering are no less than 100 pieces. The purchased of Customized injector nozzle tubes are no less than 2000-3000 pieces.

The purchased of customized injector nozzle boxes are no less than 1000 pieces.

Customized products involve the need of specify logo, the OEM manufacturer needs to provide trademark authorization and the sample of logo image file. St.

▲ Once the customized injector nozzle is sold, it can't be returned or exchanged if there is no quality

1.7. F00VX40060 Injector Nozzle's Packing List

(1) Injector Nozzle's Spare Parts List

| No. | | 1 | B | | 2 | - | | 3 | 3 | |
|--------------|----------|-----------------------------|----------|------------------|-------------------------------------|-------------------|--------------------|------------|-------------------------------------|------------------|
| Stranger Str | Strange. | ier Mer | C. Marie | gti ^d | | 455 | Red A | | 轨喷油嘴 tail Injector Nozzle | 2)(s) |
| Image | NO PORTO | | Albert, | şiř | T | ₅ 0,57 | 8 | 兴马共航 | 東州万里、 数学天下 ・ 大平月保設 の大・ | \$1 ⁸ |
| Name | 100°11' | Injector Nozz | le | .0.37575 | Nozzle Tube | erici June | gent ^{ri} | Injector N | lozzle Box | ANT THE RESERVE |
| Description | Injecto | or Nozzle Part F00VX4006 | | | nt Nozzle Rustir aging from Coll | _ | 381 | 10 PC | S/Box | 277. |

Minors are prohibited to use fuel injector nozzle assembly, nozzle packing box to avoid injury.



Injector nozzle box is recyclable and can be reused.

 $oldsymbol{oldsymbol{oldsymbol{oldsymbol{A}}}$ Injector nozzle barrels is non-degradable material, please dispose of it properly after us

1.8. F00VX40060 Injector Nozzle's Warranty Instructions

(1) . Injector Nozzle's Warranty Conditions and Instructions

It is necessary to provide pictures, videos, or test reports detected by the injector nozzle inspection equipment when the injector nozzle is abnormal during use as evidence to feed back to the salesman.

Abnormal conditions are properly explained such as: 1. Smoke, 2. Engine shake, 3. Difficulty starting the engine, 4. Engine noise, 5, oil leakage etc.

Mob/Whatsapp: +86 13410541523 Tel: +8675523215133

Email: ruby@shumatt.com Website: www.shumatt.com



(2) . Injector Nozzle Warranty Coverage

Within 15 days after customer receives the F00VX40060 injector nozzle if there is a performance failure and the product has no appearance damage, customer can choose to replace it or repair it;

If the F00VX40060 injector nozzle has performance problems during the warranty period (6-12 months), and it is confirmed that it is product's problems after testing, you can contact our salesmen to replace the same model or a reworked product with the same performance for free;

If the injector house has obvious scratches, it can only be repaired and it will be returned as it is if the product is confirmed to be fault-free.

(3) . Injector Nozzle Out of Warranty Coverage

The warranty period has expired.

Injector nozzle failure caused by high temperature, high pressure, humidity, rain and snow, saline-alkali land, earthquake, and used in abnormal environment.

Injector nozzle damage caused by man-made reasons (throwing, strong magnetic field magnetization, set fire).

Injector nozzle failure or injector damage caused by non-injector design, technology, manufacturing, quality and other issues.

Injector nozzle failure due to system pressure exceeding system approved pressure.

Injector nozzle failure caused by system voltage exceeding approved voltage.

Injector nozzle failure caused by impurities (water, lead, aluminum powder, iron powder, sulfide) in the system fuel exceeding the standard requirements.

Injector nozzle failure caused by not installing according to the tightening torque specified in the vehicle engine maintenance manual (the tightening torque is too large or too small).

Injector nozzle failure caused by not following the installation angle specified in the injector maintenance manual.

Injector nozzle failure caused by not following the cleaning requirements specified in the injector maintenance maintenance manual.

Injector nozzle failure caused by failure to replace consumable parts as specified in the injector maintenance manual.

1.9. F00VX40060 Injector Nozzle's Manufacturer

Injector nozzle's manufacturer: Shenzhen Shumatt Technology Co., Ltd

2. F00VX40060 Injector Nozzle's Technical Support

2.1. F00VX40060 Injector Nozzle's Installation Precautions

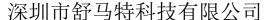
- Clean the injector nozzle in an ultrasonic cleaner for 3-5 minutes before installation, so as to make the stains, dust, rust-proof oil oxides, paraffin base, naphthenic base, intermediate base, salt, lead naphthenate, zinc naphthenate, sodium petroleum sulfonate, barium petroleum sulfonate, calcium petroleum sulfonate, tallow diamine trioleate, rosinamine on the surface of the injector nozzle fall off.
- (2) Use compressed air to clean the cleaning fluid attached to the surface of the injector nozzle after cleaning, and clean it up to the standard of use.

2.2. F00VX40060 Injector Nozzle Inspection.

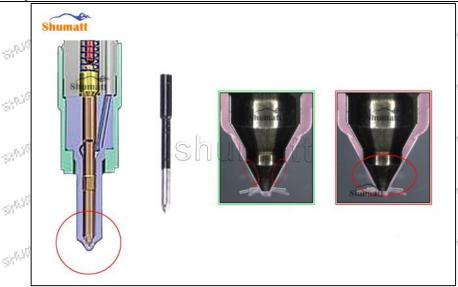
(1) Check whether there is deformation, cracking, thread damage, quenching, leakage and rust in the guide sleeve, spring, gasket and tight cap of the nozzle. The tight cap of the nozzle must be replaced after being disassembled for more than 5 times, as shown in the following.

Mob/Whatsapp: +86 13410541523 Tel: +8675523215133

Email: <u>ruby@shumatt.com</u> Website: <u>www.shumatt.com</u>







- (2) Replace the tight cap of the nozzle and the copper gasket of the injector nozzle
- (3) Check whether the gap between the nozzle needle and the nozzle shell is within the standard range and whether it reaches the standard for use

All parts should be examined for wear under a microscope at least 20 times larger

Nozzle tight cap deformation, cracking, thread damage, quenching, leakage, will lead to black smoke vehicle cap, fuel injector damage.

lacklacklack Injector opening pressure greater than or less than the specified range may cause injector damage.

Failure to replace wearing parts in time during maintenance may lead to fuel injector damage.

2.3. F00VX40060 Injector Nozzle Test Measurement

(1) Nozzle opening pressure test

Test whether the opening pressure range of the nozzle is within the range specified in the injector maintenance manual (to be verified), if not within the normal range, adjust the nozzle spring to adjust the gasket

If the value is greater than normal, reduce the oil nozzle spring adjusting gasket; if the value is less than normal, increase the oil nozzle spring adjusting gasket.

(2) Stroke Measurement of Nozzle Needle Valve

Use a measuring tool to measure whether the stroke of the nozzle needle valve is within the range (15-45um) specified in the injector maintenance manual. If not, adjust the stroke of the nozzle to adjust the gasket.



If the value is greater than normal, thicken the gasket for oil-nozzle needle valve lift adjustment; if the value is less than normal, reduce the gasket for oil-nozzle needle valve lift adjustment

2.4. F00VX40060 Injector Nozzle's Installation

(1) Tightening torque of injector nozzle

The torque lever and tightening moment specified in the injector maintenance manual must be installed when the injector nozzle is installed. (50Nm)

Mob/Whatsapp: +86 13410541523 Tel: +8675523215133

Email: ruby@shumatt.com

© 2022 深圳市舒马特科技有限公司

Website : www.shumatt.com





The tightening torque of the nozzle cap must be installed in accordance with the tightening torque specified in the injector maintenance manual

2.5. F00VX40060 Injector Nozzle Testing After Maintenance

(1) After installation, it needs to be tested on the test bench.



Ā

The correct injector type should be selected for testing

(2) . The test results need to be ensured that the following items are within the standard data range of the test stand.

LEAK TEST: Test whether sealing test is up to standard or not

In this step, no injector collector should be installed at the nozzle during the test so as to observe whether the nozzle is dripping oil, meanwhile observe that all joints are no oil leaking.

The static oil return of the test should not exceed 8mm2/H, otherwise, you need to check whether the high-pressure sealing ring, valve assembly, and stroke parameters of the injector are within the standard range.

VL: Test whether full load oil (main injection, high speed) is up to standard or not

This step needs to be combined with vehicle driving conditions, such as power, fuel consumption and smoke as well as the maintenance of the engine, if there is situation of insufficient power, fuel consumption is high, thick black smoke and irregularly maintenance of the engine, the engine needs to be maintained according to the maintenance handbook at very first time.

Each of injector part needs to be adjusted and checked if there is any damage according to above situations to ensure the injector is normal. After make sure the injector works normal, you need to reduce the armature stroke if too much oil injection, and increase the armature stroke if too little oil injection.

The error of each injector should be controlled in 6mm3/HH when adjusting.

TL\EM: Test whether the torque point, emission point, exhaust limit, fuel supply reach standard or not.

Through this test, it is detected that when the oil injection is too little, the engine's acceleration is slow, vice versa, when the oil injection is too much, the engine's acceleration will produce black smoke and the engine excessive exhaust emissions.

Injector nozzle spring force gasket, armature stroke, lift gasket and solenoid valve spring force gasket determine whether exhaust restriction and injector fuel supply reach standard

LL: Test if the idle fuel supply reaches the standard

This test detects oil injection is too much will cause engine idle smoke, otherwise if the oil injection too little will cause engine idling easy to stall, or difficult to start.

in The uneven of oil injection causes the unstable rotation speed of engine, making noise, and increase

Mob/Whatsapp: +86 13410541523 Tel: +8675523215133

Email: ruby@shumatt.com

© 2022 深圳市舒马特科技有限公司

Website: www.shumatt.com



the engine swing in the acceleration process.

Each injector error should be controlled within 2mm3/HH when adjusting.

يبين Idle speed fuel supply quantity mainly by adjusting the nozzle spring force gasket.

VE: Test whether the pre-injection meets the standard

This test detects when oil injection is too much will cause cylinder knocking while the engine is working and the exhaust emissions is not up to standard (smoke).

While when oil injection is too little will cause big noise while the engine is working, the engine is difficult to start, the engine weak acceleration, slow response of injector.

Each injector error should be controlled within 0.5mm3/HH when adjusting.

2.6. F00VX40060 Injector Nozzle List of Tools Used During Measurement and Installation

| Image | shull the street of the street | | shumatt |
|--------------------|--|---|--|
| SKŪ | CRT084 | CRT220 | CRT079 |
| Description | Torque wrench: 19-110nm 1/2 It is used to control tightening force and angle during | Fuel injector stroke measuring tool: is used to measure buffer stroke of fuel injector, | Micrometer: is used to measure gasket thickness |
| ON PROPERTY. | installation | armature stroke and remaining air gap | STATE STATE STATE OF |
| grivinge gr | | | |
| CONTRACTOR | | CDT301 | AND THE PARTY OF T |
| SKU Description | Ultrasonic cleaning machine: is used for cleaning fuel injector and parts | CRT281 Common rail injector test bench: check the injector working condition | |

2.7. F00VX40060 Injector Nozzle Causes of Damage

- (1) Fuel injector nozzle failure caused by impurities (water, lead, aluminum powder, iron powder, sulfide) in fuel exceeding standard requirements.
- (2) The nozzle is normally worn due to long time working under high temperature
- (3) Nozzle needle wear leads to oil hole blockage, insufficient fuel injection injector cannot work properly.

A Nozzle needle wear leads to oil hole blockage, insufficient fuel injection injector can't work properly.

The wear of the nozzle leads to the increase of fuel quantity, resulting in black smoke of the vehicle, and the fuel injector can't work properly when it is serious.

⚠ If the nozzle needle can't move smoothly stuck may cause serious damage to the injector nozzle

The rusting of the nozzle spring leads to spring fracture and black smoke from the vehicle.

The opening pressure of the nozzle decreases, and the oil quantity of the injector increases, leading to black smoke of the vehicle, and the injector can't work properly when it is serious.

• Oil-nozzle needle valve lift adjustment gasket wear oil-nozzle needle valve stroke becomes larger, the fuel injector oil quantity becomes larger, resulting in black smoke of vehicles, resulting in the fuel injector can't work properly when serious.

▲The cracking of the nozzle cap is caused by high intensity work under high temperature.

Mob/Whatsapp: +86 13410541523 Tel: +8675523215133

Email: <u>ruby@shumatt.com</u> Website: <u>www.shumatt.com</u>



2.8. F00VX40060 Injector Nozzle Technical Support Obtaining Methods

- (1) Injector Nozzle Technical File, visit http://shumatt.com to get the technical file
- (2) Injector Technical Videos

Facebook: Visit https://www.facebook.com/hison.li constantly follow can get more information.

YouTube: Visit https://www.youtube.com/channel/UCByvYBx7VjV mAfxh Hu-aw to get the technical videos, and can learn more information if you follow.

Shumatt: Visit http://shumatt.com to get the technical videos.

(3) Injector Nozzle Information Query Software

TruckBook Parts EPC APP, Android/Apple App Store download and install, visit http://shumatt.com to get the download and installation tutorial

(4) Search The injector nozzle test data through TruckBook Parts EPC APP.

3. F00VX40060 Injector Nozzle's Purchase and Delivery.

3.1. F00VX40060 Injector Nozzle's Purchase Payment Methods

Payment Methods: T/T, PayPal, Alipay, WeChat

Please contact our salesmen for specific payment information.

3.2. F00VX40060 Injector Nozzle's Main Sales Market.

Injector Nozzle's main sales markets: Asia, Europe, North America, South America, Africa etc.

3.3. F00VX40060 Injector Nozzle's Declaration Requirements

Shumatt can assist customers to provide the following documents for import customs clearance: contract, invoice, packing list, bill of lading, insurance policy, certificate of origin, etc.

SALL

3.4. F00VX40060 Injector Nozzle's Shipping Ways

Destination in China areas: SF Express, Debon Express, the corresponding logistics company can be provided according to customer requirements in special cases.

Destinations out of China's areas: DHL, UPS, FedEx, TNT air, ocean or other shipping methods required by customers.

3.5. F00VX40060 Injector Nozzle's Lead Time

Lead time: Send out within 3-7 working days after receiving payment (Except for special products and special cases).

3.6. F00VX40060 Injector Nozzle's Logistics Time for Destination Out of China's Areas DHL Logistics Time:

| Country or Region of Departure | Hong Kong, China | Other Countries or Regions of Asia | Australia and New Zealand | Europe | America | Other Countries |
|--------------------------------|---------------------|---------------------------------------|------------------------------|--------|-----------|--------------------|
| China's Mainland | 7 Days | 7 Days | 8 Days | 8 Days | 8-12 Days | 7-10 Days |

Mob/Whatsapp: +86 13410541523 Tel: +8675523215133

Email: ruby@shumatt.com Website: www.shumatt.com



UPS Logistics Time: Country or Region of Departure: China's Mainland

| Country of Destination | Estimated Arrival Time | Country of Destination | Estimated Arrival Time | Country of Destination | Estimated Arrival Time |
|---------------------------|---------------------------|------------------------|---------------------------|------------------------|---------------------------|
| Japan | 3 Days | UK | 5-7 Days | Egypt | 5-7 Days |
| Turkey | 5-7 Days | Singapore | 3 Days | Switzerland | 5-7 Days |
| Bahrain | 5-7 Days | Latvia | 7-10 Days | New Zealand | 7-10 Days |
| Sri Lanka | 5-7 Days | Thailand | 3 Days | Austria | 5-7 Days |
| Romania | 5-7 Days | Vietnam | 3-5 Days | Estonia | 5-7 Days |
| Malaysia | 3-5 Days | israel | 5-7 Days | Mexico | 7-10 Days |
| France | 5-7 Days | America | 5-7 Days | United Arab Emirates | 5-7 Days |
| Italy | 5-7 Days | Netherlands | 5-7 Days | Bengal | 7-10 Days |
| Lebanon | 5-7 Days | Philippine | 3-5 Days | Greece | 7-10 Days |
| South Korea | 3 Days | Spain | 5-7 Days | Myanmar | 5-7 Days |
| Canada | 5-7 Days | Germany | 5-7 Days | Saudi Arabia | 7-10 Days |
| Portugal | 5-7 Days | Australia | 5-7 Days | South Africa | 7-10 Days |
| Denmark | 5-7 Days | Belgium | 5-7 Days | Ukraine | 7-10 Days |
| India | 7-10 Days | Qatar | 7-10 Days | Poland | 5-7 Days |
| Indonesia | 3-5 Days | Morocco | 7-10 Days | Pakistan | 7-10 Days |
| Kuwait | 7-10 Days | on on o | | G1 G1 | 01 0 |

The logistics time is for reference only, subjects are according to the actual arrival.

3.7. F00VX40060 Injector Nozzle's Packing

Domestic express packaging: Usually wrapped in waterproof scotch tape, such as picture No.2.

International express packaging: Wrapped with waterproof yellow tape After wrapping the black protective film, such as picture No. 3.

Pallet Shipping: Use fumigation free and recycling trays that meet export requirements, and use white wrapping protective film to wrap and bind with cable ties for the outside, such as picture No. 4, Also, the products can be packaged according to customers' requirements.


The packing tray is made of plastic and can be recycled.

Transparent tape, yellow tape, black wrapping protective film, white wrapping protective film are non-degradable materials, please dispose of them properly.

A Minors are prohibited from using transparent tape, yellow tape, black wrapping protective film, and white wrapping protective film to avoid personal injury.



Domestic express packaging:



International express packaging:

Mob/Whatsapp: +86 13410541523 Tel: +8675523215133

© 2022 深圳市舒马特科技有限公司

Email: ruby@shumatt.com

Website: www.shumatt.com



Wrapped by Transparent tape



Wrapped with yellow tape after wrapping black protective film

Pic No.4

Pallet Shipping: Use pallet that meet export requirements, and use white wrapping protective film to wrap and bind with cable ties

4. F00VX40060 Injector Nozzle's Storage Standard

(1) Choose a suitable storage place

The warehouse and cargo yard where the injector nozzles are stored should be kept clean and dry, and away from the factory buildings that generate harmful gases and dust; do not mix with acid, alkali, salt and other substances; the storage place should have a good drainage system; the cargo yard should be flattened with gravel or furnace ash etc. to enhance the water permeability of the surface layer to keep the reservoir area dry.

(2) Strict requirements of warehousing

Strict inspections should be carried out when the injector nozzles are put into storage, the surface cleaning work should be done well to remove water traces, oil stains, ash and other dirt, remove the rust and do anti-rust treatment in time. Packaged nozzles must be protected from damage.

(3) Keep the warehouse dry and preventing moisture

The relative humidity is usually below 70% for the injector nozzles placed in the room, and the corrosion of the injector nozzles is significantly reduced.

Injector nozzles must be stored in the warehouse, and they are forbidden to store in the same warehouse with commodities with high water content.

(4) Stack Properly

After the injector nozzle is exposed to rain, the corrosion rate will increase significantly. The purpose of sealing is to isolate the injector from rainwater and humid air, so the warehouse window should be checked in time to avoid rainwater entering the warehouse

If the injector nozzle package is damaged, it should be repaired or replaced; when the package is damp, the packaging material should be dried; if the original anti-corrosion and oil applied at the factory is found to be damaged or dried up, it should be cleaned and re-applied oil in time.

242It is forbidden to leave the injector nozzle exposed in the air for a long time.

☑▲☑It is forbidden to store acid, alkali, salt and other substances together with the injector nozzle.

أأنظرهم أأكلوهم أأكلوهم أأكلوهم أكالكوم أأنكوهم أأنكوهم أأنكوهم أأناوهم أأكلوهم أأكلوهم أأكلوهم

The unpacked diesel injector nozzle must be rust-proof during secondary storage.

Mob/Whatsapp: +86 13410541523 Tel: +8675523215133

Email: ruby@shumatt.com Website: www.shumatt.com





5.1. Company Introduction

Chinese Name: 深圳市舒马特科技有限公司

English Name: Shenzhen Shumatt Technology Co., Ltd

Mob Phone/WeChat: +86-13410541523

HK Telephone: +852-67653519
Telephone: +86-755-23215133
Email: ruby@shumatt.com
Website: www.shumatt.net

Shenzhen Office: 11-12, Floor 14, Building 13, Qinchengda Building, Exit A, Honglang North Subway Station,

Bao'an District, Shenzhen, China's Mainland

Shenzhen Office: Room 428-430, Building B, Huafeng Zhigu Technology Industrial Park, Exit B, Fuyong Metro

Station, Bao'an District, Shenzhen, China's Mainland

Hong Kong Office: Jianfa Street Industrial Zone, Tuen Mun, New Territories, Hong Kong, China

After-sales Service Address: Please contact our salesmen to obtain and provide the corresponding product

maintenance reasons (Reference: <u>1.8. F00VX40060 Injector Warranty Instructions</u>)

5.2. Sales-men's Contact Information

| No. | Name | WeChat/ WhatsApp | Email | Facebook | YouTube |
|----------|--------------------------------|------------------|---------------------|--------------------|-----------------|
| 1 | Ruby | +86-13410541523 | ruby@shumatt.com | Hison Li | Hison Li |
| 2 n 3000 | lvy | +86-18025309821 | sales@shumatt.com | Ivy Shumatt | Shumatt IVY |
| 3 | Rebecca | +86-18025349821 | sales01@shumatt.com | Rebecca SHUMATT | SHUMATT Rebecca |
| 4 | Janny | +86-18028749821 | sales02@shumatt.com | Janny shumatt | Janny Shumatt |
| .5,00°°° | Sam | +86-13316859821 | Sales8@shumatt.com | Shumatt Sam | Sam Shumatt |
| 6 | Natalie | +86- 18938945856 | sales15@shumatt.com | Shumatt Natalie | Lin Natalie |
| 7 | Ada | +86-1342286353 | sales5@shumatt.com | Shumatt Ada | Ada Shumatt |
| 8 | Hison Li | +86-18318811871 | web@shumatt.com | Hison Li | Hison Li |
| 9 | Mecca | +86-18938948618 | sales11@shumatt.com | Shumatt Mecca | Shumatt Mecca |
| 10 | Eric | +86 18319033618 | sales3@shumatt.com | | |
| 11 | Wayne (Joaquín en español) | +86-13316959821 | wayne@shumatt.com | shumattwayne | Wayne Shumatt |

Mob/Whatsapp: +86 13410541523 Tel: +8675523215133

Email: <u>ruby@shumatt.com</u> Website: <u>www.shumatt.com</u>




Sylvia +86 18312499884 sales6@shumatt.com

Visit http://shumatt.com to obtain the latest information of sales-men

PS: Shumatt's sales-men's emails are all end with @shumatt.com

6. Copyright Statement

The copyright of any contents in "F00VX40060 Injector Nozzle Technical File" (including but not limited to parameters, data, text, charts, images, sounds or videos, etc.) provided in belong to Shenzhen Shumatt Technology Co., Ltd. Without the prior written permission of Shenzhen Shumatt Technology Co., Ltd., you are not allowed to modify any contents in "F00VX40060 Injector Nozzle Technical File" in any way. At the same time, any conditions to spread, re-post or display the contents in "F00VX40060 Injector Nozzle Technical File" should indicate that the cited article is from Shenzhen Shumatt Technology Co., Ltd., Any actions failure to follow above conditions to use "F00VX40060 Injector Nozzle Technical File" will violate the "Copyright Law of the People's Republic of China" and other laws and regulations that relevant international conventions.



Mob/Whatsapp: +86 13410541523 Tel: +8675523215133

© 2022 深圳市舒马特科技有限公司

Email: ruby@shumatt.com

Website : www.shumatt.com