# 33800-2U000 Injector Piezo Series Technical File

# SKU: Y1T3338002U000





STRUMPTT

33800-2U000 Injector Piezo Series Technical File

 $\otimes^{\mathbb{R}^{(p)}}$ 

 $\omega^{(i)}$ 

stand stand stand stand stand stand stand	i A
1. 33800-2U000 Injector Introduction	2
1.1. 33800-2U000 Injector Basic Information 1.2. 33800-2U000 Injector Common Part Number	2
1.2. 33800-2U000 Injector Common Part Number	2
1.3. 33800-2U000 Injector Matching Information	ç2
1.4. 33800-2U000 Injector Parameter	2
1.5. 33800-2U000 Injector Specifications and Dimensions	2
1.6. 33800-2U000 Injector Quality Control	<u>3</u>
1.6. 33800-2U000 Injector Quality Control 1.7. 33800-2U000 Injector Customized Service	3
1.8. 33800-2U000 Injector Packing List and Package Size	ç3
1.9. 33800-2U000 Injector Testing Standard and Certificate	5
1.10. 33800-2U000 Injector Warranty Instructions	
1.11. 33800-2U000 Injector Manufacturer	<u>7</u>
1.11. 33800-2U000 Injector Manufacturer     2. 33800-2U000 Injector Technical Support	7
2.1. 33800-2U000 Injector Part Number Location	ς7
2.2. 33800-2U000 Injector's Application Scenarios	8
2.3. 33800-2U000 Injector Installation	8
2.4. Reasons for 33800-2U000 Injector Not Working Normally	9
2.4. Reasons for 33800-2U000 Injector Not Working Normally     2.5. Causes of 33800-2U000 Injector Being Damaged	9
2.6-33800-211000 Injector Technical Support Obtaining Methods	10
3. 33800-20000 Injector Purchase and Delivery	10
3.1. 33800-2U000 Injector Purchase Payment Term	10
3.2. 33800-2U000 Injector Main Sales Markets	10
3.2. 33800-2U000 Injector Main Sales Markets     3.3. 33800-2U000 Injector Declaration Requirements	10
3 4 33800-211000 Injector Shinning Ways	10
3.5. 33800-2U000 Injector Lead time	10
3.6. 33800-2U000 Injector Logistics Time for Destination Out of China's Areas	
3.7. 33800-2U000 Injector Packing	11
4. 33800-2U000 Injector Storage Standard	12
5. Company Information	<b>5.13</b>
5.1. Company Introduction	
31 J.I. company introduction and a state of the state of	13
5.2. Salesmen's Contact Information	
	14
5.2. Salesmen's Contact Information	14
5.2. Salesmen's Contact Information	14
5.2. Salesmen's Contact Information	14

Mob/WhatsApp: +86 13410541523 Email : <u>ruby@shumatt.com</u> © 2024 Shenzhen Shumatt Technology Co., Ltd

**33800-2U000** Injector Piezo Series Technical File

# 1. 33800-2U000 Injector Introduction

1.1.33800-	-2U000 Inje	ctor Basi	c Inforn	nation	-Store	Store.	Store.	State	Sec.	S. S. Same	Stor.
Title		Origin	al new <mark>P</mark>	iezo Serie	es 33800·	-2U000 li	njector			Quality	/
SKU 🥯		- 60°	-950	Y1T3338	0020000	- 90° -	Star.	32,000	330	Original N	lew

### 1.2. 33800-2U000 Injector Common Part Number

(1) Injector Exchange Information

Injector Part Number	Compatible Number	Remanufactured Number
33800-2U000	the the star star st	an all all all all

(2) Injector Part Number Common Writing 33800-2U000, 338002U000

# 1.3. 33800-2U000 Injector Matching Information

Vehical Brand	Series	Car Model	Engine Model	Production Date	Power (KW)	Horse Power	Emission Standards	Manufacturer	Emissions (L)	Cylinder	Power Source (V)
HYUND AI TUC SON	Piezo	HYUN DAI T UCSO N	D4FE		66 / 70 / 81 / 85 / 94 / 100	90 / 95 / 110 / 116 / 128 / 136		ANTONIC PROVIDE	1.6		1 1 1
KONA	Piezo	KONA	- 977- 7 7 <sup>1</sup>		66 / 70 / 81 / 85 / 94 / 100	90/95/ 110/116 /128/ 136	51 <sup>60</sup> 5 /		1 1 1		- /
SPORTA GE	Piezo	SPORT AGE	975 1 21	1 1	66 / 70 / 81 / - 85 / 94 / 100	90/95/ 110/116 /128/ 136	57 5 / 				×* . /
SELTOS	Piezo	SELTO S	277 - 27 	1 1 1	66 / 70 / 81 / 85 / 94 / 100	90 / 95 / 110 / 116 / 128 / 136			1 1 1 1		, / 

1.4. 33800-2U000 Injector Parameter Adaptation System: Common Rail System Injector Series: Piezo Injector Type: Piezoelectric injector Maximum System Pressure Supported: /

1.5. 33800-2U000 Injector Specifications and Dimensions Injector Size: 21.5cm\*4 cm \*4 cm = 344cm<sup>3</sup> (L\*W\*H=V) Injector Net Weight: 0.55 kg

Gross Weight: 0.6 kg

Mob/WhatsApp: +86 13410541523 Email : <u>ruby@shumatt.com</u> © 2024 Shenzhen Shumatt Technology Co., Ltd

**Injector Quality: Original New** Package Size: 28cm\*7 cm \*7 cm = 1372 cm Injector Type: Piezoelectric injector

#### MOQ: 4 Pieces $S^{0,2}$ $S^{2,2}$

# 1.6. 33800-2U000 Injector Quality Control

#### (1) Injector Testing

All Injector spare parts are tested for electrical characteristics, accuracy, high temperature, low temperature, withstand voltage, leakage, durability, and various working conditions.

### (2) Injector Assembling

And the quality control of the injector production and installation process, our company strictly follows the standard product installation data and product installation steps to install, such as injector stroke test, injector solenoid valve tightening torque, and injector nozzle tightening torque.

### (3) Injector Inspection

The factory inspection of the injector is undergone full inspection, random inspection, and batch inspection three inspections. Different brands of test benches are used to test the same injector for a total of no less than three times for factory inspection, and the injector installation testing environment are progressed in dust-free workshop.

# 1.7. 33800-2U000 Injector Customized Service

18 E.

18 E.

(1) Injector Customized Service: Meet the customized needs of OEM manufacturers for shell lettering, logo engraving, injector internal packaging, injector external packaging and labels customized, etc.

Star and St		31/1 31/1 31/1 31/1 S1/1
		1/4
Style Contraction of the style		Collega col
State of the local division of the local div	176	
Injector house lettering and OR code	Injector solenoid valve engraving	Injector box and label

# (2) Injector Customized Service Requirements:

The purchased of customized injector are not less than 10 pieces. Customized injector packages no less than 1000 pieces.

When the customized products involve the need of specify logo, the OEM manufacturer needs to provide trademark authorization and the sample of logo image file.

A Once the customized injector is sold, it cannot be returned or exchanged if there is no quality problems.

# 1.8. 33800-20000 Injector Packing List and Package Size


 $2\beta^{(0)}$ 

No.	1			2	1		3	
Statisti Image Statisti	STT SIRU	SHIT ST		C	anatan'n Matanin	φ. φ	0	si Si
Name	Injector		de la	O-Ring	C. and		Gasket	ant the second

Mob/WhatsApp: +86 13410541523 Email:ruby@shumatt.com © 2024 Shenzhen Shumatt Technology Co., Ltd

	Shenzhen Si	iumatt recimology co.	, 200
Description	Injector part number: 33800-2U000	Ensure to meet the standard of the sealing performance between the injector and the ongine	Made of brass, used to ensure the tight fit between the injector cap end and the engine
N. c		injector and the engine	end and the engine
No.	4	5	6
st Image			
Name	Injector Protective Cover Cap	VCI Anti-rust Bag	Bubble Bag
Description	Protect nozzle holes from being polluted and blocked	Prevent injector from rusting	Prevent the injector from being damaged by external forces
No.	7	8	9
Stran Stra	along along along al	and the strend the strend of	The area and the area
Statisti Image	<b>Ontinental 5</b>	antit skantt skantt skantt	SAUDATI SAUDATI SAUDATI SA
•			
Name	Injector Packing Box	the state state state	and and and and
Description	Place injector and injector accessories	~ ~ ~ ~ ~	
A Mino	rs are forbidden to use the injec	ctor assembly, O-ring, gasket, pr	otective cover, injector house
protective injury.	e cover, solenoid valve protective	e cover, VCI anti-rust bag, and air	bubble bag to avoid personal
301 301	g and gasket are disposable insta	allation accessories, and need to	be replaced for
	stallation. nozzle protective cover injector	house cover and solenoid valve	cover are recyclable
acces	ssories that can be reused. Inti-rust bag and bubble bag are	X X X X	
after usin	FT SHARNT SHARNT SHARNT SH	PROVIDE SPRINGLE SPRINGLE	SHADALI SHADALI SHADALI SH
installatio	injector and the installation p n.	ans should be coated with a	share sealing oil during
States La States	STT SHARATT SHARATT SHARATT SH	LEAST SPECIAL SPECIAL SPECIAL	SWEETE SWEETE SWEETE SW
all <sup>an</sup> ali	The Alter Aller Aller Aller	aller aller aller aller	ant and and and

Mob/WhatsApp: +86 13410541523 Email : <u>ruby@shumatt.com</u> © 2024 Shenzhen Shumatt Technology Co., Ltd



-			 					- A.	 100	
0	No.	Name		Inj	ector Pa	kage Siz	e (cm)			180
Dir i	1	Injector Box	 		1.1 × 1	28*7*7	P			l i i i i i i i i i i i i i i i i i i i

# 100 1.9. 33800-2U000 Injector Testing Standard and Certificate

1 De 2

đČ.

 $\mathfrak{A}^{\mathfrak{h}\mathfrak{I}}$ Shumatt can provide the factory quality inspection test report of each injector to ensure that each STRUCTURE injector delivered meets the engine performance indicators. 91<sup>9,359</sup>  $\phi_{i}^{(0)}$ 



Mob/WhatsApp: +86 13410541523 Email : ruby@shumatt.com © 2024 Shenzhen Shumatt Technology Co., Ltd Tel: +8675523215133 Website : www.shumatt.com  $\phi^{(i)}$ 

BOTEN		Ma	服告	4.05.2019	10:42:09
START BOTEN					
4IZ:		184	t:		
50 SALESTO			明人:		
tið:		228	4单位:		
STRATT MR.		8F	□姓名:		
MPHHit:					
	酸苯基				
200 <sup>-51</sup> 20164- 200-6040	10				
Filmer:					
and a		檢測	結果		3
50° 808899	096000-6511 騎軍兵派前		RESERVICES	100 2 612	
LEAK TEST		····· #·····	es	30.8±*±£	~
Color Bade	38	-*	25.7	48.8±24.6	*
WXEN:	38 2913	147.3±16.5	0	·····b····	
TL:	2015	218 5±14.4 246±8.5	0		~
	141	157248			1
State . we	4.7	4.1 ±1.8	63		¥
SPREMET					
NT SPLEENT					

# 1.10. 33800-2U000 Injector Warranty Instructions

#### (1) Product Warranty Conditions and Instructions

It is necessary to provide pictures, videos, or test reports detected by the injector inspection equipment when the injector is abnormal during use as evidence to feed back to the salesman. Abnormal conditions are properly explained such as: 1.Smoke, 2. Engine shake, 3. Difficulty starting the engine, 4. Engine noise, 5. oil leakage etc.

#### (2) Injector Warranty Coverage

Within 15 days after customer receives the 33800-2U000 injector, if there is a performance failure and the product has no appearance damage, customer can choose to replace it or repair it;

If the 33800-2000 injector has performance problems during the warranty period (6-12 months), and it is confirmed that it is product problems after testing, you can contact our salesmen to replace the same model or a reworked product with the same performance for free;

If the injector house has obvious scratches, it can only be repaired and it will be returned as it is if the product is confirmed to be fault-free.

A Tips: For products not covered by warranty, Shumatt can provide paid maintenance services. For

products after paid repaired, the same performance problem will have a free warranty period within 3 months from the date of repairing.

#### (3) Injector Out of Warranty Coverage

The warranty period has expired.

Mob/WhatsApp: +86 13410541523 Email : <u>ruby@shumatt.com</u> © 2024 Shenzhen Shumatt Technology Co., Ltd

- Injector working failure caused by high temperature, high pressure, humidity, rain and snow, saline-alkali land, earthquake, and used in abnormal environment.
- Customer disassembles or repairs the injector personally resulting in damage to the injector.
- Injector damage caused by man-made reasons (throwing, strong magnetic field magnetization, set fire).
- Injector working failure or injector damaged caused by non-injector design, technology, manufacturing, quality and other issues.
- Injector working failure due to system pressure exceeding system approved pressure.
- Injector working failure caused by system voltage exceeding approved voltage.
- Injector working failure caused by impurities (water, lead, aluminum powder, iron powder, sulfide) in the system fuel exceeding the standard requirements.
- Injector working failure caused by not installing according to the tightening torque specified in the vehicle engine maintenance manual (the tightening torque is too large or too small).
- Injector working failure caused by not following the installation angle specified in the vehicle engine maintenance manual.
- Injector working failure caused by not following the cleaning requirements specified in the vehicle engine maintenance manual.
- Injector working failure caused by failure to replace consumable parts as specified in the vehicle engine maintenance manual.
- Injector working failure caused by not complying with the intake system fit clearance and exhaust system fit clearance requirements specified in the vehicle engine maintenance manual.
- Failure to replace the consumable parts and the fitting clearance of the oil inlet system pipeline and the injector connection in accordance with the fuel intake system specified in the vehicle engine maintenance manual.


# 1.11. 33800-2U000 Injector Manufacturer

Injector manufacturer: Shenzhen Shumatt Technology Co., Ltd

# 2. 33800-2U000 Injector Technical Support

# 2.1. 33800-2U000 Injector Part Number Location

1) E.g.: The injector part number location is as follows

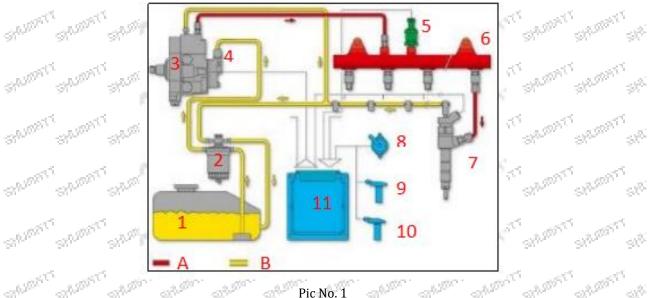


© 2024 Shenzhen Shumatt Technology Co., Ltd

# 2.2. 33800-2U000 Injector's Application Scenarios

SAUCH SIN SI States Common rail system is an oil supply method refers to the diesel oil from the fuel tank sucked out by the gear pump through the oil-water separator and the gear pump to diesel fine filter, high-pressure pump, common rail pipe, and fuel injector, all together with the closed-loop fuel supply system composed of sensors and ECU that completely separates the generation of injection pressure and the injection process from each st<sup>ale</sup>  $\mathcal{D}^{n,2}$  $\mathcal{G}^{\mathbb{R}^{2^{1}}}$  $s^{h^{2}}$ other.

 $S^{(0)}$ 



301.	-301 301.	2011	- 1 K	. 110. 1	30. 30. 30.	201	201. 201.
No.	Name	No.	Name	No.	Name	No.	Name
States.	Tank	5	Common Rail Pressure Sensor	3 <sup>79</sup>	Engine Crankshaft Sensor	A 📬	High Pressure Oil Circuit
2	Diesel Filter	6	Common Rail Pipe	10	Camshaft Sensor	B	Low Pressure Oil Circuit
S 3	High-Pressure Pump	7	Injector	11	ECU Electronic Control Unit	्र । इर्षे	20° 31° 33
4	Fuel Gear Pump	8	Accelerator Pedal	/	/	/	/
2.3.338	300-2U000 Inje	ctor In	stallation	-51 <sup>0,00000</sup>	Structure Structure Str	an at	and all all all

# 2.3. 33800-2U000 Injector Installation

#### (1) 33800-2U000 Injector Installation Precautions: $\sqrt{2}^{\frac{N+1}{2}}$

AL DER A STRAC  $2^{(\beta)}$ 3599 3378  $\mu^{(2)}$ lacksquare The replacement of the injector must strictly follow the electrical system, the approved pressure of the

low-pressure fuel intake system, the approved pressure of the high-pressure fuel circuit system, and fuel system replacement consumables requirements (including the low-pressure fuel circuit system filter and the high-pressure fuel circuit) specified in the vehicle engine maintenance manual,

Replacement of wearing parts of the fuel system, cleaning requirements for the connection between the

fuel system and the injector, the fitting clearance of the injector connection, the installation angle and tightening torque of the injector, the fitting clearance of the intake system, and the fitting clearance of the exhaust system to ensure the service life of the engine and the normal operation of the injector. att <sup>fright</sup> . 18 E

Mob/WhatsApp: +86 13410541523 Email:ruby@shumatt.com © 2024 Shenzhen Shumatt Technology Co., Ltd

When installing the injector on the engine, it is necessary to clean the engine block, cylinder head and other parts connected to the injector, and ensure that there is no dust, carbon deposits, water, rust spots, etc.
When installing the injector, apply lubricant between the injector, sealing gasket and O-ring.

When installing the injector on the engine, please carefully check the components related to the installation of the injector, such as the injector pressure plate, screw, injector rod and other accessories are not deformed, and install it in strict accordance with the operation steps of the engine maintenance manual.
It is forbidden to operate the bare injector for a long time in an environment with serious dust pollution and corrosion to iron products.

It is forbidden to operate the bare injector for a long time in a strong magnetic field environment.

# 2.4. Reasons for 33800-2U000 Injector Not Working Normally

(1) There is air in the oil circuit of the engine fuel system.

(2) Vehicle oil pump oil supply system is not normal.

(3) Engine common rail system oil leakage or pressure limiting valve damage.

(4) There is a short circuit, cutting out and poor contact in the wiring harness connected to the injector of the vehicle.

(5) The long-term placement of the injector causes the anti-rust oil to solidify, and the internal components are stuck or the oil holes are blocked.

A Before installing, carefully check whether other components in the common rail system except the injector are damaged so as to prevent the injector from not working properly after being replaced.

# 2.5. Causes of 33800-2U000 Injector Being Damaged

(1) The operater does not operate properly according to engine maintenance manual during disassembly or installation, resulting in damage to the injector.

(2) The fuel oil used for the vehicle does not meet the standard cause damage to the injector, such as: the water content in the fuel oil exceeds the standard, iron powder, aluminum powder, sulfide impurities exceed the standard, etc.

(3) The engine is not regularly maintained according to the engine maintenance manual (please refer to the vehicle maintenance manual for the maintenance mileage). For example, failure to replace the lubricating oil of the engine system for a long time will cause abnormal wear of the engine, excessive exhaust gas volume or a large amount of carbon deposits inside the engine. The filter is not replaced during maintenance or the replaced filter cannot reach the original filter standard. all above reasons can cause damage to the injector.

(4) The abrasion of the oil pump produces iron powder and aluminum powder enter the injector and cause damage to the injector.

(5) The deformation and abrasion of fuel tank result in iron powder or aluminum powder entering the injector and causing damage to the injector.

(6) The injector is damaged due to replacement or adjustment of the relevant parts of the injector. For example, the valve clearance does not meet the standard after the engine is repaired, the replacement or

modification of the wiring harness connected to the injector fails to meet the original standard.

(7) The engine is overheated and overloaded for a long time working results in damage to the injector.

(8) The injector will be damaged naturally at the end of its working life.

(9) The injector is magnetized (injector parts' magnetic exceeded) causing the injector to not work properly. Ship - 33<sup>0,0</sup> A Before replacing the injector, please check the engine parts carefully according to the engine

maintenance manual to avoid the injector being damaged again after replacement.

# 2.6. 33800-2U000 Injector Technical Support Obtaining Methods

Injector Technical File , visit <u>http://shumatt.com</u> to get the technical file.
Injector Technical File )

(2) Injector Technical Videos

Facebook: Visit https://www.facebook.com/hison.li to get the technical videos, constantly follow can get more information.

 $\mathcal{G}^{(2)}$ 

YouTube: https://www.youtube.com/channel/UCByvYBx7VjV\_mAfxh\_Hu-aw\_to get\_the technical videos, constantly follow can get more information. States

Shumatt: Visit <u>http://shumatt.com</u> to get the technical videos.

(3) Injector Information Query Software

REPERTY 10081 178976 TruckBook Parts EPC APP, Android/Apple App Store download and install, visit http://shumatt.com to get the 173 download and installation tutorial 100  $\mathcal{P}_{22}$ 

STREE.

(4) Search The injector test data through TruckBook Parts EPC APP.

all all all all all all all 3. 33800-20000 Injector Purchase and Delivery

# 3.1. 33800-2U000 Injector Purchase Payment Term

**Payment Terms:** T/T, PayPal, Alipay, WeChat

Please contact our salesmen for specific payment information.

#### alon alon alon alon alon alon alon 3.2. 33800-2000 Injector Main Sales Markets

Injector main sales markets: Asia, Europe, North America, South America, Africa etc.

3.3. 33800-2U000 Injector Declaration Requirements

SPACE. Shumatt can assist customers to provide the following documents for import customs clearance: contract, invoice, packing list, bill of lading, insurance policy, certificate of origin, etc. 32.50 - Star

# 3.4. 33800-2U000 Injector Shipping Ways

Destination in China areas: SF Express, Debon Express, the corresponding logistics company can be provided according to customer requirements in special cases.

Destinations out of China's areas: DHL, UPS, FedEx, TNT air, ocean or other shipping methods required by - CALING customers. -3<sup>36</sup>

# 3.5. 33800-2U000 Injector Lead time

all<sup>er</sup> 1500 18<sup>75</sup> -Lead time: Send out within 3 – 7 working days after receiving payment (Except for special products and special cases).

Mob/WhatsApp: +86 13410541523 Email : ruby@shumatt.com © 2024 Shenzhen Shumatt Technology Co., Ltd Tel: +8675523215133 Website : www.shumatt.com

1,3<sup>63</sup>6,1

 $-31^{0.7}$ 

### 3.6. 33800-20000 Injector Logistics Time for Destination Out of China's Areas

Country or Regi Departure		Hong Kong China	g, Other Countries or Regions of Asia	Australia and Zealand		Europe America		Other Countries	
China's Mainla	and 🕬	7 Days	7 Days	8 Days	Stor	8 Days	8-12 Days	7-10 Days	
PS Logistics T	ime: C	ountry or	Region of Departure:	China's Mainl	and		~	<i></i>	
Country of Estimated Destination Arrival Time			Country of Destination	Estimated Arrival Time	Country of Destination			Estimated Arrival Time	
Japan	3 0	Days	UK	5-7Days		Egypt		5-7 Days	
Turkey	5-7	Days	Singapore	3 Days	all <sup>5</sup>	Switzerland	17. <sub>at 1</sub> 1	5-7 Days	
Bahrain	5-7	Days	Latvia	7-10 Days	New Zealand			7-10 Days	
Sri Lanka	Sri Lanka 5-7 Days		Thailand	3 Days	Austria			5-7 Days	
Romania	5-7 Days		Vietnam	3-5 Days	Ster	Estonia	200	5-7 Days	
Malaysia	3-5	Days	st Israel	5-7 Days	Mexico			7-10 Days	
France	5-7	Days	America	5-7 Days Ur		United Arab Emirates		5-7 Days	
Italy	5-7	Days	Netherlands	5-7 Days	Z Days Bengal			7-10 Days	
Lebanon	5-7	Days	Philippine	3-5 Days	Greece		19 - 19 - 19 - 19 - 19 - 19 - 19 - 19 -	7-10 Days	
South Korea	3 [	Days	Spain	5-7 Days	Myanmar			5-7 Days	
Canada	5-7	Days	Germany	5-7 Days	n Sant	Saudi Arabi	a <sup>-1</sup>	7-10 Days	
Portugal	ugal 5-7 Days		Australia	5-7 Days	South Africa		a	7-10 Days	
Denmark	5-7	Days	Belgium	5-7 Days	б. 	Ukraine		7-10 Days	
India	7-10	) Days	Qatar	7-10 Days	7-10 Days		Poland		
Indonesia	3-5	Days	Morocco	7-10 Days	4	Pakistan	7-10 Days		
Kuwait	7-10	) Days	al al a	all all	de	al al	- 33 P	3. M	

A The logistics time is for reference only , subjects are according to the actual arrival. SHUND stran store store store store store store  $-\pi^{0,0}$ 

25

# 3.7. 33800-2U000 Injector Packing

de la competencia de la competencia de la competencia de la competencia de la

55<sup>5</sup> 170 50 a11 Domestic express packaging: Usually wrapped in waterproof scotch tape, such as picture No.1. International express packaging: Wrapped with waterproof yellow tape After wrapping the black protective A.C. 250515 film, such as picture No. 2. ALTER ALTERNA anti . anti .

al.

Pallet Shipping: Use fumigation free and recycling trays that meet export requirements, and use white wrapping protective film to wrap and bind with cable ties for the outside, such as picture No. 3, also, the products can be packaged according to customers' requirements.

The packing tray is made of plastic and can be recycled. acking tray is made of plastic and can be recycled.

SPARAT SHADALL A Transparent tape, yellow tape, black wrapping protective film, white wrapping protective film are non-degradable materials, please dispose of them properly.

A Minors are prohibited from using transparent tape, yellow tape, black wrapping protective film, and 29,203 white wrapping protective film to avoid personal injury.

Mob/WhatsApp: +86 13410541523 Email : ruby@shumatt.com © 2024 Shenzhen Shumatt Technology Co., Ltd





Pic No. 1 **Domestic express packaging:** Wrapped with Transparent tape

International express packaging: Wrapped with yellow tape after wrapping black protective film

 $\mathfrak{S}^{\mathbb{R}}$ 

 $\mathcal{G}^{(i)}$ 



#### Pic No. 3

Pallet Shipping: Use pallet that meet export requirements, and use white wrapping protective film to wrap and bind with cable ties

# 4. 33800-2U000 Injector Storage Standard

# (1) Choose a suitable storage place

The warehouse and cargo yard where the injector is stored should be kept clean and dry, and away from the factory buildings that generate harmful gases and dust; do not mix with acid, alkali, salt and other substances; the storage place should have a good drainage system; the cargo yard should be flattened with gravel or furnace ash etc. to enhance the water permeability of the surface layer to keep the reservoir area dry. AL STREET

# (2) Strict requirements of warehousing

Strict inspections should be carried out when the injectors are put into storage, the surface cleaning work should be done well to remove water traces, oil stains, ash and other dirt, remove the rust and do antirust treatment in time. Packaged injectors must be protected from damage.

# (3) Keep the warehouse dry and preventing moisture

The relative humidity is usually below 70% for the injectors placed in the room, and the corrosion of the injectors is significantly reduced.

The injectors must be stored in the warehouse, and they are forbidden to store in the same warehouse

Mob/WhatsApp: +86 13410541523 Email:ruby@shumatt.com © 2024 Shenzhen Shumatt Technology Co., Ltd

with commodities with high water content. SHERE'S SPERT.

# (4) Stack Properly

SPR.F. After the injector is exposed to rain, the corrosion rate will increase significantly. The purpose of sealing is to isolate the injector from rainwater and humid air, so the warehouse window should be checked in time - 310  $-3\tilde{c}^{2/2}$  $\sim 10^{-12}$ to avoid rainwater entering the warehouse

If the injector package is damaged, it should be repaired or replaced; when the package is damp, the packaging material should be dried; if the original anti-corrosion and oil applied at the factory is found to be damaged or dried up, it should be cleaned and re-applied oil in time.

It is forbidden to leave the injector exposed in the air for a long time. çişî, It is forbidden to store acid, alkali, salt and other substances together with the injector. The unpacked injector must be rust-proof during secondary storage. 5. Company Information Office Locations Global Exhibitions 5.1. Company Introduction Chinese Name: 深圳市舒马特科技有限公司 English Name: Shenzhen Shumatt Technology Co., Ltd **Mob Phone/WeChat:** +86-13410541523 HK Telephone: +852-67653519 et 5. Telephone: +86-755-23215133 - 18 C

Mob/WhatsApp: +86 13410541523 Email : ruby@shumatt.com © 2024 Shenzhen Shumatt Technology Co., Ltd

Email: rubv@shumatt.com

Website: www.shumatt.com

SPACE 518.558 SPOR 3300 Shenzhen Office: 11-12, Floor 14, Building 13, Qinchengda Building, Exit A, Honglang North Subway SPRINGER Station, Bao'an District, Shenzhen, China's Mainland

Shenzhen Office: Exit C, Qiao Touxi Metro Station, NO. 66 Chongqing Road, Fuhai Avenue, Bao'an District, Shenzhen, China Mainland and the address of the states of the - All All

Hong Kong Office: Jianfa Street Industrial Zone, Tuen Mun, New Territories, Hong Kong, China

9 After-sales Service Address: Please contact our salesmen to obtain and provide the corresponding product maintenance reasons (Reference: <u>1.10. 33800-2U000</u> Injector Warranty Instructions )

5.2. Salesmen's Contact Information and a set a set a set a set a set a set

No.	Name	WeChat/WhatsApp	Email
1	Ruby	+86-13410541523	ruby@shumatt.com
<b>- 2</b> 3 <sup>60</sup>	State State State	+86-18025299821	sales@shumatt.com
3	Rebecca	+86-18025349821	sales01@shumatt.com
4_63	Janny Janny	+86-18028749821	sales02@shumatt.com
5	Sam Sam	+86-13316859821	Sales8@shumatt.com
6	Natalie	+86- 18938945856	sales15@shumatt.com
<b>- 7</b> 3 <sup>60</sup>	Ada 📌 🛒	+86-1342286353	sales5@shumatt.com
8	Hison Li	+86-18318811871	web@shumatt.com
9	Mecca	+86-18938948618	sales11@shumatt.com
10	Eric	+86 18319033618	sales3@shumatt.com
11	Wayne ( Joaquín en español )	+86-13316959821	wayne@shumatt.com
12	Sylvia Sylvia	+86 18312499884	sales6@shumatt.com
	Visit http://shumatt.c	om to obtain the latest informat	ion of salesmen
- Shi	PS: Shumatt's sales	men's emails are all end with @s	humatt.com

# 6. Copyright Statement

autor autor autor autor. The copyright of any contents (including but not limited to parameters, data, text, charts, images, sounds or videos, etc.) provided in "33800-2U000 Injector Piezo Series Technical File" belong to Shenzhen Shumatt Technology Co., Ltd. Without the prior written permission of Shenzhen Shumatt Technology Co., Ltd., you are not allowed to modify any contents in "33800-2U000 Injector Piezo Series Technical File" in any way. At the same time, any conditions to spread, repost, display the contents of "33800-2U000 Injector Piezo Series Technical File" should indicate that the cited article is from Shenzhen Shumatt Technology Co., Ltd., Any actions failure to follow above conditions to use "33800-2U000 Injector Piezo Series Technical File" will violate the "Copyright Law of the People's Republic of China" and other laws and regulations and the provisions of relevant international conventions.

Mob/WhatsApp: +86 13410541523 Email:ruby@shumatt.com © 2024 Shenzhen Shumatt Technology Co., Ltd